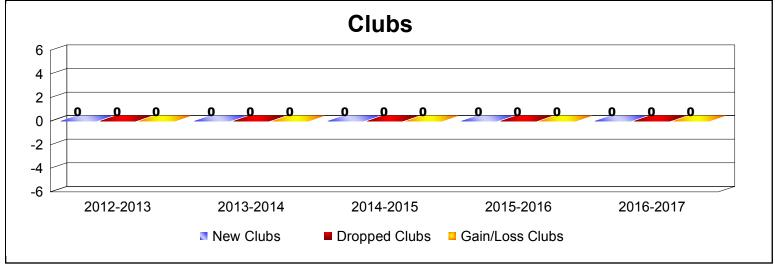
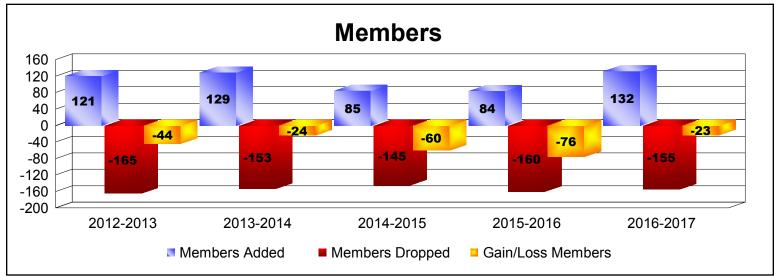
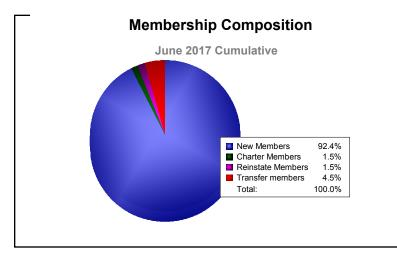
District 13 OH7

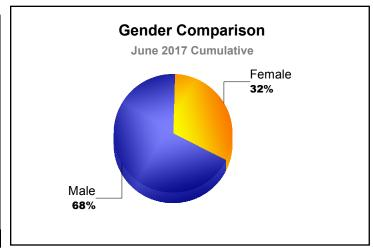
As of June 2017 Cumulative

Year	New Clubs	Dropped Clubs	Gain/ Loss Clubs	New Members	Charter Members	Reinstate Members	Transfer Members	Total Member Added	Total Members Dropped	Gain/ Loss Members
2012-2013	0	0	0	116	0	3	2	121	-165	-44
2013-2014	0	0	0	102	5	9	13	129	-153	-24
2014-2015	0	0	0	70	2	8	5	85	-145	-60
2015-2016	0	0	0	70	0	0	14	84	-160	-76
2016-2017	0	0	0	122	2	2	6	132	-155	-23
Average	0	0	0	96	2	4	8	110	-156	-45









MBR0065 Page 1 of 1 7/21/2017 12:52:00PM